Electric Strikes

GK500 European SeriesDurable, Versatile Strikes for Residential and Business



The GK500 European series electric strikes feature hold-open function and provide 4 faceplate options to fit rim nightlatches, mortise locks or cylindrical locks.

The GK515/525/545 includes hold-open function (internal) that enables the strike to stay unlocked until the actual opening of the door.

The GK520/525 features a mechanical release lever that allows the strike to open permanently.

The GK530/540/545 electric strikes have a stainless steel keeper for enhanced security.

Standard Features

- Endurance 1,000,000 cycles
- Non-handed fully reversible
- Zinc alloy construction
- Static strength
 - 800 lbs (363Kg) : GK500/510/515/520/525
 - 1000 lbs (454Kg): GK530/540/545

Other Features

- Hold-open function (Internal)
- Mechanical lever (For GK520/525)
- Adjustable keeper
- Latch monitor

Patents, Approval, and Listings

• CE: EC741012-01 (GK500, 510, 515)

Faceplates

- Brushed stainless steel/Grey powder coated finish
- 4 Faceplate options for surface or mortise installation

GK500 European Series Electric Strikes

Models	Voltage (VDC)	Mode	Latch Throw (mm)	Adjustable Keeper	Hold-Open (Internal)	Mechanical Lever	Optional Faceplates
GK500 GK500M	12 or 24	Fail-safe	9	•	_	_	FP-GK160 FP-GK250 FP-GK106 FP-GK110
GK510 GK510M	12 or 24	Fail-secure	9	•	_	_	FP-GK160 FP-GK250 FP-GK106 FP-GK110
GK515 GK515M	12 or 24	Fail-secure	9	•	•	_	FP-GK160 FP-GK250 FP-GK106 FP-GK110
GK520	12 or 24	Fail-secure	9	•	_	•	FP-GK160 FP-GK106
GK525	12 or 24	Fail-secure	9	•	•	•	FP-GK160 FP-GK106
GK530	12 or 24	Fail-safe	13	_	_	_	FP-GK160 FP-GK250 FP-GK106 FP-GK110
GK540	12 or 24	Fail-secure	13	_	_	_	FP-GK160 FP-GK250 FP-GK106 FP-GK110
GK545	12 or 24	Fail-secure	13	_	•	_	FP-GK160 FP-GK250 FP-GK106 FP-GK110













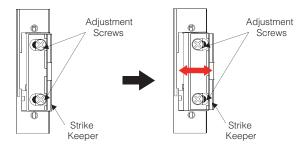
GK500/510/515 500M/510M/515M

"M" suffix in the model number indicates latch status monitoring.

GK520/525

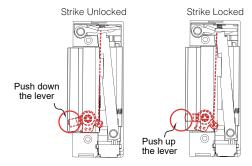
GK530/540/545Stainless steel keeper

Adjustable Keeper



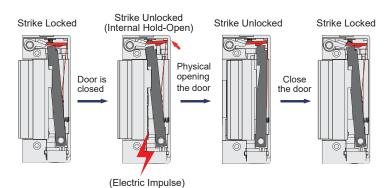
The GK515/515M/525/545 features an **adjustable keeper** that can be moved horizontally to compensate for installation difficulties such as warped doors. **(Maximum adjustable range: 3mm)**

Mechanical Unlocking



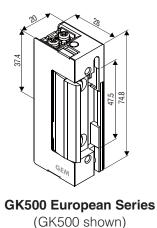
The GK520/525 features a mechanical lever that can be activated to keep the strike opened until pushed back manually.

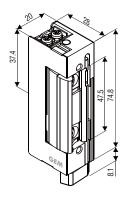
Hold-Open (Internal)



The hold-open function (Internal) enables strike to become unlocked after single electric impulse. The electric strike is open until physical opening the door, then the latch is coming back to standard position (closed). Internal hold-open has no extending switch and does not have to be adjusted to the door latch.

Dimensions



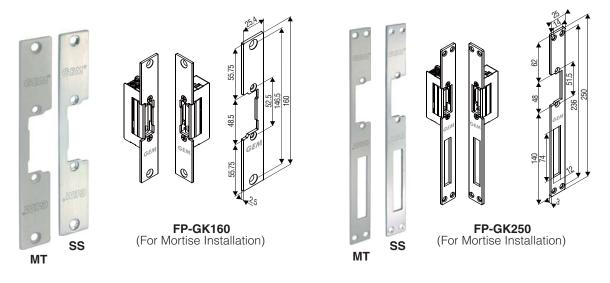


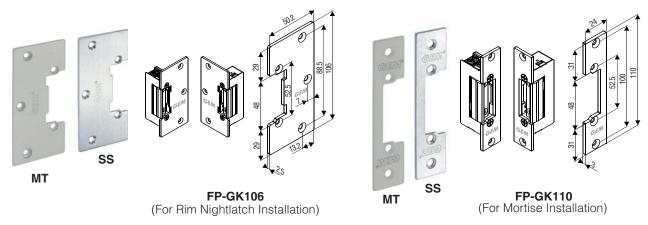
GK500 European Series with Latch monitor (GK500M shown)

GK500 European Series Faceplate Options

The GK500 European series electric strikes are reversible for DIN left and DIN right-handed doors and available with 4 faceplate options.

Note: Faceplate finish options include stainless steel (model with suffix SS) and grey powder coat (model with suffix MT).





All dimensions in mm

Warranty

The proudct is warranted against defects in material and workmanship while used in normal service for a period of 1 years from the date of sale to the original client. The GEM policy is one of continual development and improvement; therefore GEM reserves the right to change specifications without notice.