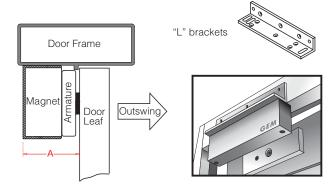
## Outswing narrow frame doors

## L-400 Bracket

The A value in the table below shows the minimum requirement distance of the door frame for different electromagnetic lock model.

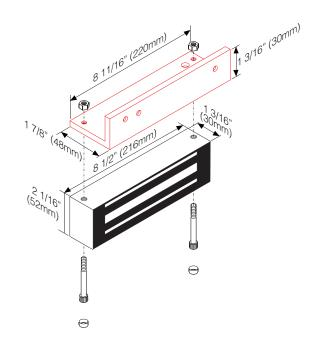
Magnet Grade	A Value	Optional Brackets
300 LBS	38 mm	L-150, L-EM150
600 LBS	42 mm	L-300, L-10001ST
800 LBS	48 mm	L-750, L-350, L-400
1200 LBS	60 mm	L-500,L-600



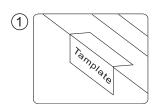




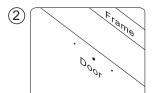
Application for the Electromagnet: 10006S Series



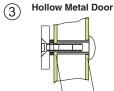
## **Installation of L bracket on Outswing Doors**



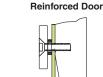
Fold the mounting template 90° angle along the dotted line



Drill the holes marked on the template.



Drill a hole 8 mm in diameter through the door. Enlarge the hole to 16 mm from outside.



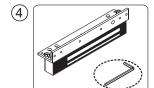
Drill a hole 6.8mm in diameter from inside. Screw with a M8-1.25 thread.

6.8mm for M8-1.25 thread

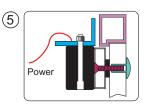




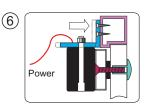
Drill a hole 8mm in diameter through the door. Enlarge the hole to 12.7mm from outside. The thickness of the door is 36mm.



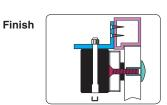
Assemble the electromagnet and L bracket with an Allen wrench.



Turn on the power of electromagnet. Let the electromagnet and the armature plate bond together. Press L bracket against the door frame.



Fasten L bracket on the door



Test the unit. Tap the plugs into the electromagnet