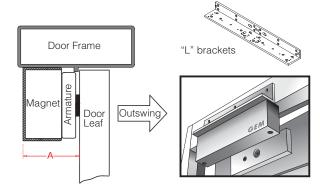
Outswing narrow frame doors

L-GEM-D1200 Bracket

The A value in the table below shows the minimum requirement distance of the door frame for different electromagnetic lock model.

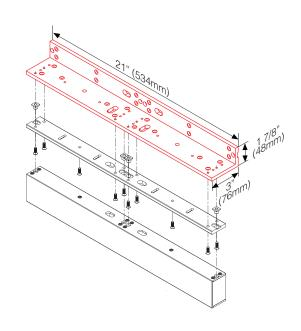
Magnet Grade	A Value	Optional Brackets
600 LBS	42 mm	L-GEM-D600
800 LBS	48 mm	L-GEM-D800
1200 LBS	60 mm	L-GEM-D1200



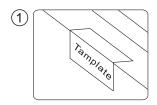




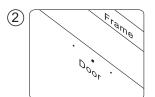
Application for the Electromagnet: GEM-D1200 Series



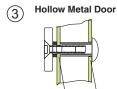
Installation of L bracket on Outswing Doors



Fold the mounting template 90° angle along the dotted line



Drill the holes marked on the template.



Drill a hole 8 mm in diameter through the door. Enlarge the hole to 16 mm from outside



Drill a hole 6.8mm in diameter from inside. Screw with a M8-1.25 thread.

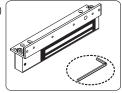
6.8mm for M8-1.25 thread



8mm 12.7mm

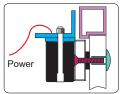
Drill a hole 8mm in diameter through the door. Enlarge the hole to 12.7mm from outside. The thickness of the door is 36mm.





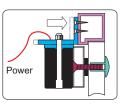
Assemble the electromagnet and L bracket with an Allen wrench.





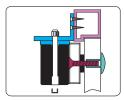
Turn on the power of electromagnet. Let the electromagnet and the armature plate bond together. Press L bracket against the door frame.





Fasten L bracket on the door





Test the unit. Tap the plugs into the electromagnet

