
LED Indicator Lights



Narrow Stile, Robust, Convenient







TLM-100TB TLM-200TB **TLM-300S**

The TLM series LED indicators are compatible with any access control systems. The red and green LED indicator provide visual identification when the door is locked or unlocked. All of the TLM indicators operate at 12/24 VDC and can be either mortise or surface mounted. The TLM-300 and TLM-600-4 models are also designed with an exit button to release an electrified lock.

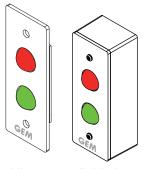




All in One Exit Button and LED Indicator in one



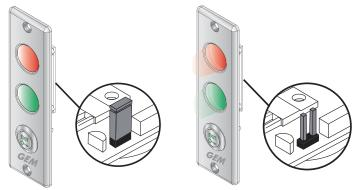
12/24 VDC **Dual Voltage**



All range vailable in Surface & Flush mount



The TB Models have **Terminal Blocks** which made wiring simpler.



Select Solid or Flashing LED with jumper setting

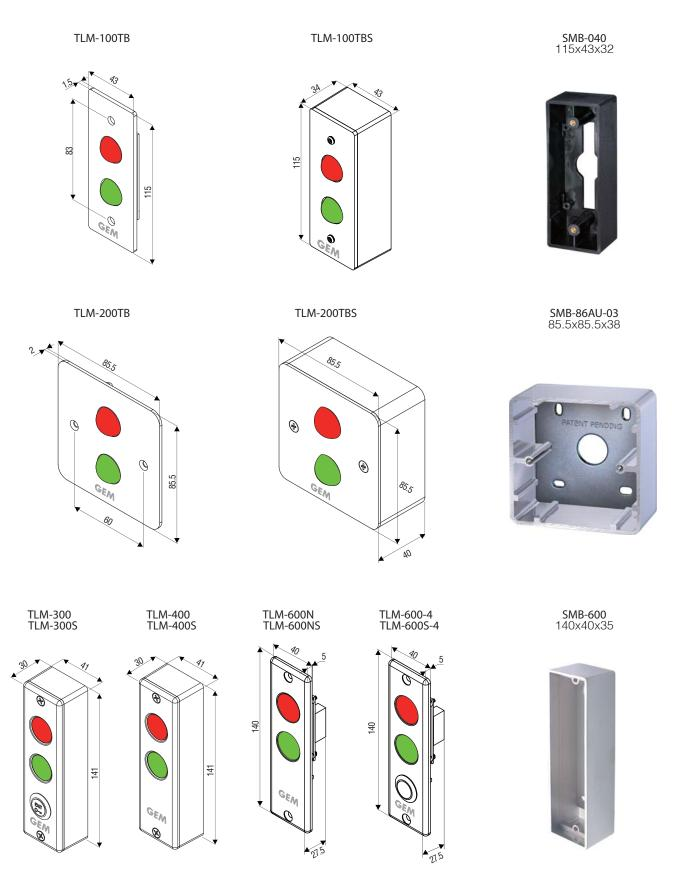
TLM Series LED Indicator Lights

Models	Voltage (VDC)	Current Draw	Exit Button	2 LED (Red & Green)	Terminal Block	Mount	Faceplate Construction			
Narrow size	Narrow size									
TLM-100TB	12-24	40mA/12VDC 70mA/24VDC	_	•	•	Flush	Stainless steel			
TLM-100TBS	12-24	40mA/12VDC 70mA/24VDC	_	•	•	Surface	Stainless steel			
TLM-300	12/24	40mA/12VDC 50mA/24VDC	•	•	_	Flush	Zinc alloy w/ powder coating			
TLM-300S	12/24	40mA/12VDC 50mA/24VDC	•	•	_	Surface	Zinc alloy w/ powder coating			
TLM-400	12/24	40mA/12VDC 50mA/24VDC	_	•	_	Flush	Zinc alloy w/ powder coating			
TLM-400S	12/24	40mA/12VDC 50mA/24VDC	_	•	_	Surface	Zinc alloy w/ powder coating			
TLM-600-4	12/24	40mA/12VDC 50mA/24VDC	•	•	_	Flush	Stainless steel			
TLM-600S-4	12/24	40mA/12VDC 50mA/24VDC	•	•	_	Surface	Stainless steel			
TLM-600N	12/24	40mA/12VDC 50mA/24VDC	_	•	_	Flush	Stainless steel			
TLM-600NS	12/24	40mA/12VDC 50mA/24VDC	_	•	_	Surface	Stainless steel			
European size	European size									
TLM-200TB	12-24	40mA/12VDC 70mA/24VDC	_	•	•	Flush	Stainless steel			
TLM-200TBS	12-24	40mA/12VDC 70mA/24VDC	_	•	•	Surface	Stainless steel			

Optional Back Boxes

Models	Dimensions (mm)	Compatible Models	Body Construction				
Narrow size							
SMB-040	115x43x32	TLM-100TB	ABS				
SMB-600	140x40x35	TLM-600N, TLM-600-4	Zinc alloy				
European size							
SMB-86AU-03	85.5x85.5x38	TLM-200TB	Aluminum w/ Chromium plating				

Dimensions All dimensions in mm



The product is warranted against defects in material and workmanship while used in normal service for a period of 1 year from the date of sale to the original customer. The GEM policy is one of continual development and improvement; therefore GEM reserves the right to change specifications without notice.