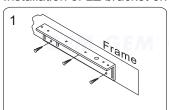
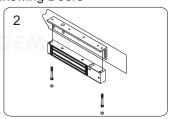


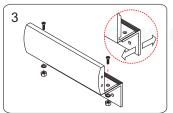
## Installation of LZ bracket on Inswing Doors



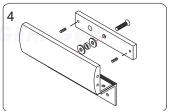
Install L bracket on the door frame. Make sure the door may be opened closed.



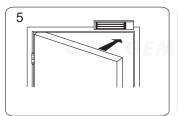
Fasten the electromagnet to L bracket with fixing screws.



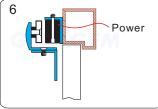
Assemble Z bracket. Make sure it is still loose.



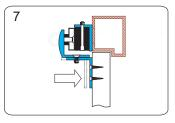
Insert the guide pins into the armature plate.



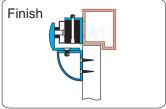
Fasten the armature plate to Z bracket. Insert the rubber washer between them.



Close the door and turn on the power.



Let the armature plate and electromagnet bond together. Press Z bracket to the door leaf.



Fasten Z bracket to the door leaf.

## GIANNI INDUSTRIES, INC.

No.13, Zhongxing Rd., Tucheng Dist., New Taipei City 23678, Taiwan (R.O.C.) Tel: +886-2-2267-7986 / Fax: +886-2-2267-9876 E-mail: inquiry1@gianni.com.tw Website: www.gianni.com.tw