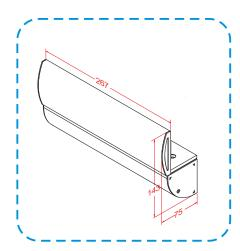
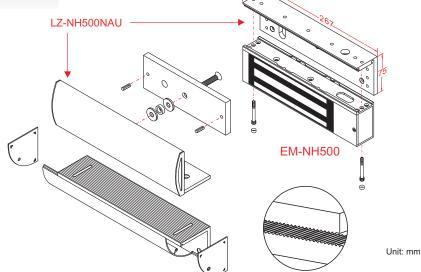
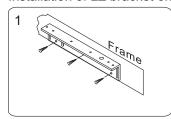


■ Application of the Electromagnet: EM-NH500 Series

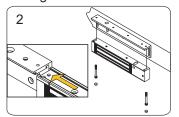




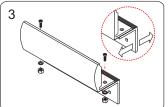
## Installation of LZ bracket on Inswing Doors



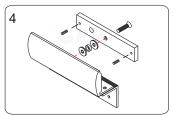
Install L bracket on the door frame. Make sure the door may be opened / closed.



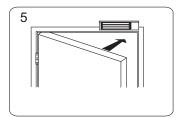
Fasten the electromagnet to L bracket with fixing screws.



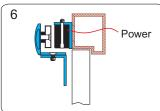
Assemble Z bracket. Make sure it is still loose.



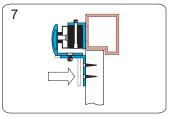
Insert the guide pins into the armature plate



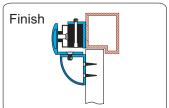
Fasten the armature plate to Z bracket. Insert the rubber washer between them.



Close the door and turn on the power.



Let the armature plate and electromagnet bond together. Press Z bracket to the door leaf.



Fasten Z bracket to the door leaf.

## GIANNI INDUSTRIESM INC.