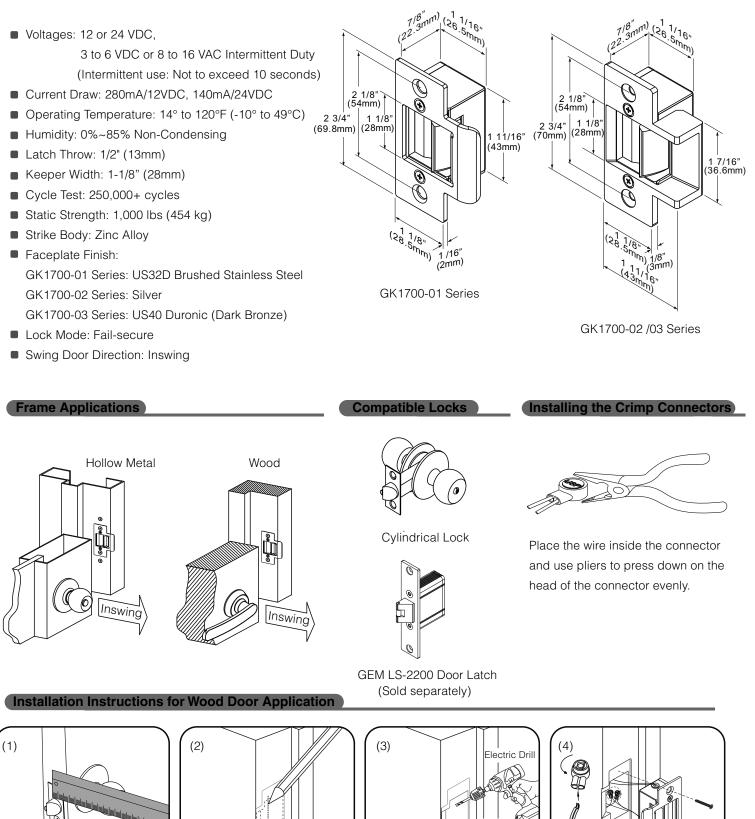
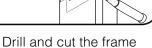
GK1700 Series Electric Strike Installation Instructions

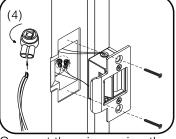
Specifications



Measure latch position

Mark latch position line





Connect the wires using the crimp connectors, then test the strike, ensure you give it correct voltage

Note: Please ensure that there is no back pressure on the keeper from the latch. As with most strike this may cause the strike to bind and malfunction. It could also cause undo pressure on the solenoid and eventual failure of the strike.